High Range Two Axes Ultrasonic Anemometer HD51.3D... series

WIDE AVAILABILITY OF MODELS FOR ALL NEEDS

Basic models with Wind Speed & Wind Direction or 'All-in-One' with additional Temperature, Relative Humidity, Atmospheric Pressure and Solar Radiation

HIGH RANGE WIND MEASUREMENT

Capable of measuring wind speed up to 85 m/s without giving up

HIGH PERFORMANCE FOR HARSH ENVIRONMENTS

Heavy duty mechanical design. Models with **integrated heating.** Ultrasonic sensor with **no moving parts.**

Minimized maintenance.

ACCURATE AND RELIABLE SYSTEM

All sensors are factory-calibrated and do not require additional interventions of the user.

GREAT FLEXIBILITY IN OUTPUT CHOICE

RS232, RS485 and RS422 isolated serial outputs.

NMEA and MODBUS-RTU standard protocols and ASCII proprietary protocol.

Two analog output for wind speed and direction or for velocity U-V cartesian components.





Main Application Fields

Wind farms monitoring

Remote weather stations

Buildings, constructions and bridges control

Ports, airports and heliports

Road and railway tunnels

HIGH RANGE WIND SPEED? APPLICATIONS IN HARSH ENVIRONMENTS? HD51.3D SERIES IS DESIGNED FOR THE PURPOSE!

Measurements of wind speed and wind direction have become of very high importance in many fields. Automatic Weather Stations (AWS) are probably where we are mostly used to see anemometers in action but it is definitely not the only application for wind measurement. Let's think for example about the importance of accurately knowing wind gust, wind speed and wind direction when it comes to wind measurements on a port, a harbor or an off-shore application.

Delta OHM already boasts a wide range of wind measurement sensors. The **HD51.3D series** has been developed as a result of an increasing professional market demand for **higher ranges of measurements.** Worldwide, changes of climate and more extreme occurring situation have caused this movement toward higher ranges.

The HD51.3D series is the result of our own R&D. The top model of this series in anodized aluminium alloy can even withstand an extreme wind speed of 100 m/s without giving up!

A lot of attention has been paid to the mechanical design: thanks to a **heavy duty design and no moving parts**, maintenance is minimized. An **anti-corrosion coating** allows the aluminium versions to be used even in particularly aggressive atmosphere. An **enhanced heater** (or optional for the models with housing in technopolymer) grants rapid defrosting and accurate measurement in all environmental conditions

The optional function of detecting the orientation (compass) and tilt angles allows the spatial orientation of the instrument to be determined at any time, allowing installation on mobile vehicles (e.g. boats) or, in the case of fixed installations, the automatic correction of both a possible misalignment with respect to the vertical axis and an imperfect orientation of the instrument towards the North.

The **high immunity to electromagnetic disturbances** makes the anemometer suitable for measurements in electrically noisy environments such as industrial environments or wind farms.

All models satisfy the requirements of the MIL-STD-810G Method 509.6 and EN ISO 9227:2017 (salt fog anti-corrosion test). The versions with housing in anodized aluminium alloy also satisfy MIL-STD-810F Method 521.2 (anti-icing/freezing rain test) and EN 60945:2002 Sect. 8.7 / IEC 60068-2-6 (vibration resistance test).

Technical Specifications

WIND SPEED					
Sensor	Ultrasounds				
Measuring range	080 m/s (versions '-AL') 085 m/s (versions without T/RH) 075 m/s (versions with T/RH)				
Resolution	0.01 m/s				
Accuracy	\pm 0.2 m/s or \pm 2% of measure, the greatest (065 m/s), \pm 3% (> 65 m/s)				
WIND DIRECTION					

Sensor	Ultrasounds			
Measuring range	0359.9°			
Resolution	0.1°			
Accuracy	± 2° RMSE wind speed > 2 m/s			

AIR TEMPERATURE* (option 17)

Sensor	Pt100			
Measuring range -40+70 °C				
Resolution 0.1 °C				
Accuracy	\pm 0.15 °C \pm 0.1% of measure			

RELATIVE HUMIDITY* (option 17)

Sensor	Capacitive			
Measuring range	0100 %RH			
Resolution	0.1 %			
Accuracy (@ T = 1535 °C)	± 1.5 %RH (0…90 %RH), ± 2 %RH (remaining range)			
Accuracy (@ T = -40+70 °C)	± (1.5 + 1.5 % of measure) %RH			

ATMOSPHERIC PRESSURE (option 4)

Sensor	Piezoresistive				
Measuring range	3001100 hPa				
Resolution	0.1 hPa				
Accuracy	±0.5 hPa (7001100 hPa) @ 20 °C ±1 hPa (5001100 hPa) @T = 060 °C ±1.5 hPa (300500 hPa) @T = 060 °C				

GLOBAL SOLAR RADIATION* (option P)

Sensor	Thermopile			
Measuring range	02000 W/m ²			
Resolution	1 W/m²			
Accuracy	Spectrally Flat Class C			

COMPASS + TILT ANGLES (option A)

Resolution	0.05°
Accuracy	± 1°

HEATING (option R, always included in "-AL" models)

Heater power supply	24 Vdc ± 10%		
Heater power consumption	15 W 80 W for <i>'-AL'</i> models		

^{*}These options are available only for models in technopolymer.

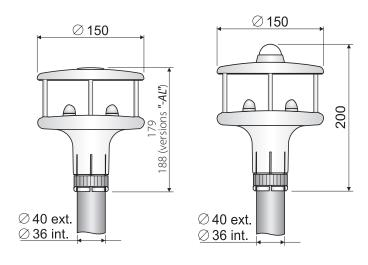
GENEARAL FEATURES

GENEARAL FEATURES				
Power supply (without heater)	1230 Vdc			
Power consumption (without heater)	60 mA @ 24 Vdc			
Serial outputs	Isolated RS232, RS485 and RS422			
Communication protocols	NMEA, MODBUS-RTU, ASCII proprietary			
Analog outputs	2 analog outputs, for wind speed and direction or for velocity U-V cartesian components. Output at choice among 420 mA (standard), 01, 05 and 010 V			
Measurement interval	From 250 ms to 1 s			
Wind speed averaging interval	Configurable from 1 s to 10 min			
Wind Gust calculation interval	Configurable from 1 s to 10 min			
Electrical connection	19-pole M23 male connector			
Operating temperature	-40…+70 °C -50…+70 °C**			
Protection degree	IP 66			
Anti-corrosion test	MIL-STD-810G Method 509.6 (48 hours of exposure + 48 hours of drying) EN ISO 9227:2017			
Vibration resistance test**	MIL-STD-810F Method 521.2			
Anti-icing/freezing rain test**	EN 60945:2002 Sect. 8.7 IEC 60068-2-6			
Survival speed	90 m/s 100 m/s**			
Weight	About 640 g (versions without T/RH) About 1 kg (versions with T/RH) About 1.4 kg (versions <i>'-AL'</i>)			
Case	ASA with aluminium and AISI 316 metal parts Anodized aluminium alloy and AISI 316**			
Installation	on mast Ø 40 mm external and Ø 36 mm internal			

** Specifications refer only to models in anoized aluminium alloy.



Dimensions (mm)



PC Application Software

The PC software HD52.3D-S allows configuring the instrument, viewing the real time measurements both graphically and numerically, managing graphical presentation, printing and export in Excel® format of the data acquired with the Monitor function.




HD52.3D-S software: viewing the real time measurements

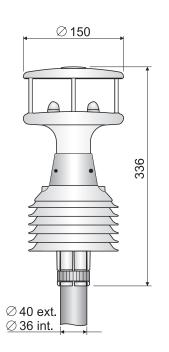
ISO 17025 - Air Velocity Laboratory

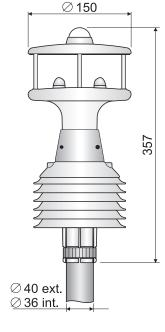
Our internal ISO 17025 accredited Air Velocity Laboratiry is provided with two Göttinger-Type wind tunnels, in order to assure the best metrological performance (stability, uniformity). Each tunnel has a LDA (Laser Doppler anemometer) in order to assure the best reference standard available.

Air speed calibration ranges include low range wind tunnel operating in the range 0.15 m/s, 35 m/s with a circular test section of 320 mm and a high range 1 m/s, 60 m/s with a circular test section of 600 mm.



MODEL	WIND SPEED & WIND DIRECTION	ATMOSPHERIC PRESSURE	RELATIVE HUMIDITY + TEMPERATURE	GLOBAL SOLAR RADIATION	COMPASS + TILT ANGLES	HEATING
		Models wit	h housing in techno	opolymer		
HD51.3D [A][R]	√				With option A in the code	With option R in the code
HD51.3D4[A][R]	√	/				
HD51.3DP[A][R]	√			✓		
HD51.3DP4[A][R]	✓	✓		\checkmark		
HD51.3D17[A][R]	\checkmark		✓			
HD51.3D147[A][R]	\checkmark	✓	✓			
HD51.3DP17[A][R]	✓		✓	√		
HD51.3DP147[A][R]	√	/	√	√		
	Models with housing in anodized aluminium alloy					
HD51.3D[A]R-AL	√				With option A in the code	✓
HD51.3D4[A]R-AL	√	✓				✓





Ordering Codes

HD51.3D

Analog output

Blank = 4...20 mA (default)

V = 0...10 V

V1 = 0...1 V

V5 = 0...5 V

Heating

Blank = without heating (default)

R = with heating option

Compass + Tilt Angles

Blank = without compass and tilt angles (default)

A = with compass and tilt angles

Temperature

Blank = without (default)

7 = with Temperature (option 1 'RH' required)

Atmospheric Pressure

Blank = without (default)

4 = with atmospheric pressure option

Relative Humidity

Blank = without (default)

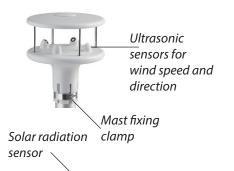
1 = with Relative Humidity (option 7 'Temperature' required)

P = pyranometer

K = bird spikes

Blank = without pyranometer and/or bird spike

Versions in technopolymer





radiations protection shield

HD51.3D

R -AL Analog output Blank = 4...20 mA (default)V = 0...10 VV1 = 0...1 V V5 = 0...5 VINTEGRATED HEATING Compass + Tilt Angles **Blank** = without compass and tilt angles (default) A = with compass and tilt angles Atmospheric Pressure **Blank** = without (default)

Bird Dissuader

Blank = without (default)

4 = with atmospheric pressure option

K = with bird spikes

Accessories

RS52

Serial connection cable with built-in RS232/USB converter. USB connector for the PC and screw terminals on the instrument side. Useful for models measuring T and RH, which do not have the auxiliary RS485 serial output.

RS51K

Kit for connecting the anemometer RS485 auxiliary output to a PC (not for models measuring T and RH). It includes the SWD10 power supply and the RS485/USB adapter with screw terminals for the connection to the CP51... cable (not included), USB connector for the connection to the PC, jack connector for connecting the SWD10 power supply.

CP51.xx

Connecting cable with 19-pole M23 female connector on one side, open wires on the other side. Available lengths: 5 m, 10 m, 15 m, 20 m. For length over 20 m, contact our sales departement.

Additional 19-pole M23 female free connector.

HD2005.20

CP52.C

Tripod with adjustable legs for installing environmental sensors. Material: anodized aluminum. Max. height 225 cm. It can be fixed on a flat base with screws or to the

ground with pegs.

HD2005.20.1

Tripod with adjustable legs for installing environmental sensors. Material: anodized aluminum. Max. height 335 cm. It can be fixed on a flat base with screws or to the

ground with pegs.



Version in anodized aluminium alloy

Selta OHM Member of GHM GROUP

In order to ensure the quality of our instruments, we are constantly re-evaluating our products. Improvements can imply changes in specification; we advise you to always check our website for the newest version of our documentation.

We look forward to your enquiry:

Phone +39 049 897 7150 Email: sales@deltaohm.com

Delta OHM S.r.l.

Single Member Company subject to direction and coordination of GHM MESSTECHNIK GmbH

Via Marconi 5 | 35030 Caselle di Selvazzano (PD) | ITALY